# **KBMM**<sup>™</sup>

Variable Speed DC Motor Controls For Shunt Wound and PM Motors

1/100 – 1½ Hp @ 115 VAC – 50/60 Hz▲ 1/50 – 3 Hp @ 230 VAC – 50/60 Hz▲ Short Circuit Proof <sup>(2)</sup> – 5 Year Warranty <sup>(4)</sup> Patented Overload Circuit

#### **TYPICAL APPLICATIONS**

- Conveyors Packaging Machines Feeders
- Exercise Equipment Pumps

Screening and Printing Equipment

#### **STANDARD FEATURES**

- Plug-in Horsepower Resistor<sup>®3</sup> Allows a single model to be used on a wide range of motors
- Tachometer or Armature Feedback
- Trimpots: MIN, MAX, IR, CL, ACCEL, DECEL
- Built-in Armature and Line Fuses<sup>3</sup>
- Auto Inhibit<sup>®</sup>, Inhibit<sup>™</sup> and Enable
- MOV Transient Protection
- CL LED Indicator


#### **OPTIONAL FEATURES**

- Auxiliary Heatsink (P/N 9861)
- Barrier Terminal Accessory Kit (P/N 9883)
- Dial Plate and Knob Kit (P/N 9832)

#### **SPECIFICATIONS**

Speed Range (Ratio) 50:1
Load Regulation – Armature Feedback
(0 – Full Load, 50:1 Speed Range) (% Base Speed) 1*
Load Regulation – Tachometer Feedback
(0 – Full Load, 50:1 Speed Range) (% Set Speed) 1*
Line Voltage Regulation – Armature Feedback
(at Full Load, ± 10% Line Variation) (% Base Speed) 1/2*
Line Voltage Regulation – Tachometer Feedback
(at Full Load, ± 10% Line Variation) (% Set Speed) 1/2*
Control Linearity (% Speed vs. Dial Rotation) 2
CL/Torque Range (% Full Load) 0 – 200
ACCEL-DECEL Time Range (0 – Full Speed) (Secs.)2 – 10
MIN Speed Trimpot Range (% Full Speed) 0 – 30*
MAX Speed Trimpot Range (% Full Speed) 50 – 120*
IR Compensation Trimpot Range
(at Specified Full Load) (Volts) 0 – 24
Maximum Allowable Ambient Temperature
(at Full Rating) (°C/°F) 45/113
Tach Feedback Input Volts (Per 1000 RPM) (VDC) 7/50
<ul> <li>A Rating indicated is with Auxiliary Heatsink. For maximum rating without Auxiliary Heatsink see Electrical Rating Chart. AC Line Voltage is ± 15% – 50/60 Hz.</li> <li>* Performance is for 90V PM motors on 115 VAC and 180V PM motors on 230 VAC.</li> </ul>

\* CE Compliance Requires KBRF-200A RFI Filter



#### DESCRIPTION

The KBMM<sup>™1</sup> full-wave, variable speed, DC motor control offers the user the ultimate in reliability and performance at an affordable price. The control contains a unique, superfast, Direct-Fed<sup>™</sup> current limit circuit that helps to protect the SCR power bridge against direct shorts<sup>2</sup>. The reliability of the KBMM<sup>™</sup> is further enhanced with the use of high-surge, 25A SCR's and line and armature fusing<sup>3</sup>. The KBMM<sup>™</sup> is fitted with KB's exclusive Plug-in Horsepower Resistor<sup>®3</sup>. It eliminates the need for recalibrating IR Comp and Current Limit when the control is used on various horsepower motors. In addition, the rating of the control can be extended to 1½ Hp at 115V and 3 Hp at 230V by the use of KB's auxiliary heatsink.

The versatility of the KBMM<sup>™</sup> is confirmed by its extensive list of standard features, such as: selectable armature or tach feedback and adjustment trimpots for min speed, max speed, IR comp, CL and linear Accel and Decel. The circuitry of the KBMM<sup>™</sup> includes Auto Inhibit<sup>®</sup>, which eliminates surging during rapid AC line switching; pulse transformer triggering, which provides cogless operation at low speed under no-load conditions; and superior noise rejection circuitry, which eliminates false starts and blown SCR's.

The output voltage of the control is a linear function of potentiometer rotation. In addition, the control can be used in a voltage following mode by supplying an *isolated* analog input signal to terminal P2+ and F-. The KBMM<sup>™</sup> is compact in size (only 4.3" x 3.64" x 1.25") and easily replaces all competitive speed controls. The control is supplied with a 5K remote potentiometer and full operating instructions.

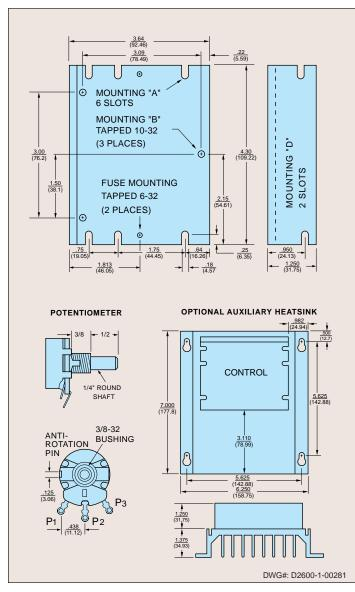
**NOTES:** <sup>1</sup>Patented; <sup>2</sup>Short circuit protected at motor only; <sup>3</sup>Fuses and Plug-in Horsepower Resistor<sup>®</sup> supplied separately; <sup>4</sup>See Limited Warranty for KBMM-125, 225.



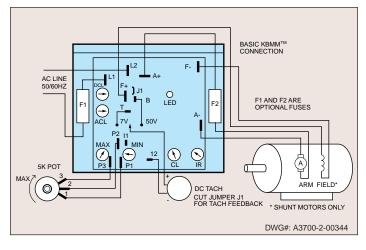
Model Number	KB Part Number	AC Line Voltage (VAC) ±15% 50/60 Hz	Motor Voltage (VDC)	Rating Without Auxiliary Heatsink			Rating With Auxiliary Heatsink			Field Voltage
				Max AC Load Current (RMS Amps)	Max DC Load Current (Avg. Amps)	Maximum Horsepower [Hp, (KW)]	Max AC Load Current (RMS Amps)	Max DC Load Current (Avg. Amps)	Maximum Horsepower [Hp, (KW)]	(Shunt Wound Motor Only) (VDC)
KBMM-125	9449	115	0 - 90	12.0	8.0	0.75, (0.6)	24.0	16.0	1.5, (1.1)	50, 100
KBMM-225	9450	230	0 - 180	12.0	8.0	1.5, (1.1)	24.0	16.0	3, (2.3)	100, 200
KBMM-225D	9451	115	0 - 90	12.0	8.0	0.75, (0.6)	24.0	16.0	1.5, (1.1)	50, 100
		230	0 - 180			1.5, (1.1)			3, (2.3)	100, 200

#### **ELECTRICAL RATINGS**

### **MECHANICAL SPECIFICATIONS**



## **CONNECTION DIAGRAM**



#### PLUG-IN HORSEPOWER RESISTOR®/FUSE SELECTION CHART

Motor Horsep	ower Range**	Plug-in-Horsepower	Recommended		
Armature Voltage 90 – 130 VDC	Armature Voltage 180 VDC	Resistor <sup>®</sup> Resistance Value (ohms)	Fuse Size (Amps)		
1/100 - 1/50	1/50 – 1/25	1.0	1/3		
1/50 – 1/30	1/25 – 1/15	.51	1/2		
1/30 - 1/20	1/15 – 1/10	.35	3/4		
1/20 – 1/12	1/10 – 1/6	.25	1¼		
1/12 – 1/8	1/6 – 1/4	.18	2		
1/8 – 1/5	1/4 – 1/3	.1	2½		
1/4	1/2	.05	4		
1/3	3/4	.035	5		
1/2	1	.025	8		
3/4	3/4 1½		12		
1*	2*	.01	15		
1½*	3*	.006	25		

\* Use with Auxiliary Heatsink - see Electrical Ratings.

\*\* For overlapping motor horsepower range use lower value Plug-in Horsepower Resistor®.

© 1998 KB Electronics, Inc.



**KB ELECTRONICS, INC.** 12095 NW 39th Street, Coral Springs, FL 33065-2516 (954) 346-4900 • FAX (954) 346-3377 Outside Florida Call TOLL FREE (800) 221-6570 www.kbelectronics.com